

MONTHLY INVESTMENT REPORT (unaudited) April 30, 2014



Texas Comptroller Leadership Circle Platinum Member HARRIS COUNTY DEPARTMENT OF EDUCATION (HCDE)

and

HCDE PUBLIC FACILITY CORPORATION (PFC)



MONTHLY INVESTMENT REPORT (unaudited) PURPOSE OF REPORT

- State compliance with state law, HCDE policy and investment strategy.
 Texas Government Code, Section 2256, <u>Public Funds Investment Act</u>; and HCDE CDA (LEGAL) and CDA (LOCAL), <u>Other Revenues: Investments</u>
- Describe investment position at report date.
 HCDE Portfolio by Investment Type
 PFC Portfolio by Investment Type
- State account or fund for each investment asset.
 HCDE Investment Earnings Reports
 PFC Investment Earnings Reports
- State book and market value for each investment asset at beginning and end of the period [quarter].
 HCDE Inventory Report
 PFC Inventory Report
- Present a summary statement for each pooled fund group, including beginning market value; additions
 and changes to market value during the period [quarter]; and ending market value.

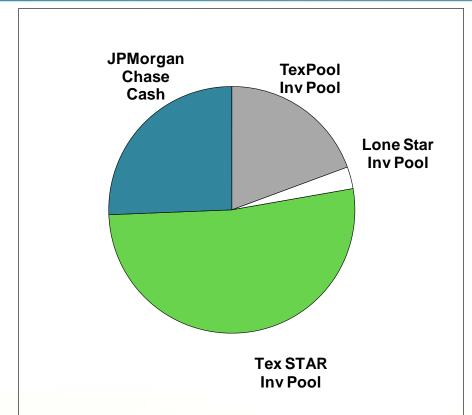
HCDE Inventory Report PFC Inventory Report

MONTHLY INVESTMENT REPORT (unaudited) INVESTMENTS BY FUND BY TYPE AT April 30, 2014



INVESTMENT TYPE	(a) GENERAL FUND	(b) RETIREMENT LEAVE FUND	(c) AGENCY FUNDS	(d) TOTAL HCDE (a) + (b) + (c)	(e) PUBLIC FACILITY CORP	(f) TOTAL FUNDS (d) + (e)
Lone Star Investment Pool	502,093	-	-	502,093	0	502,093
TexPool Investment Pool	2,528,478	866,125	-	3,394,603	0	3,394,603
TexSTAR Investment Pool	24,774,286	_	_	24,774,286	0	24,774,286
Bank-Cash	3,035,461	-	31,468	3,066,929	1,021,734	4,088,663
Totals:	30,840,319	866,125	31,468	31,737,912	1,021,734	32,759,646

MONTHLY INVESTMENT REPORT (unaudited) HCDE Portfolio by Investment Type at April 30, 2014 \$31,737,912

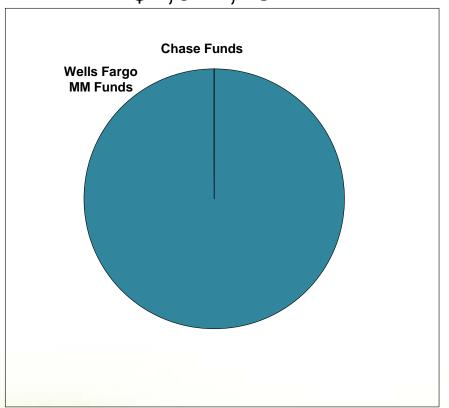


HCDE					
INVESTMENT TYPE	AMT INVESTED	% OF TOTAL			
Bank Money Market Fund Sweep	\$3,066,929	10%			
Investment Pools	\$ 28,670,983	90%			



MONTHLY INVESTMENT REPORT (unaudited) HCDE Portfolio by Investment Type at April 30, 2014

\$1,021,734



HCDE PFC						
INVESTMENT TYPE AMT % OF TOTAL INVESTED						
Bank Money Market Fund Sweep	\$1,021,734	100%				



MONTHLY INVESTMENT REPORT (unaudited) Investment Portfolio Comparison

April, 2013 vs. April 30, 2014

	2013	2014	\$ CHANGE FROM A YEAR AGO *	% CHANGE FROM A YEAR AGO
HCDE:				
Lone Star Inv. Pool	501,841	502,093	\$252	0%
TexSTAR Inv. Pool	21,558,593	24,774,286	\$3,215,693	15%
TexPool Inv. Pool	3,393,140	3,394,603	\$1,463	0%
Bank – Sweep & Checking	\$3,475,823	3,066,929	(\$408,893)	-12%
Totals:	28,929,397	\$31,737,912	\$2,808,515	10%
HCDE PUBLIC FACILITY CORPORATION:	\$ 1,048,594	1,021,734	(\$26,860)	-1%
Totals:	 \$ 29,977,991	\$ 32,759,646	\$2,781,655	9%

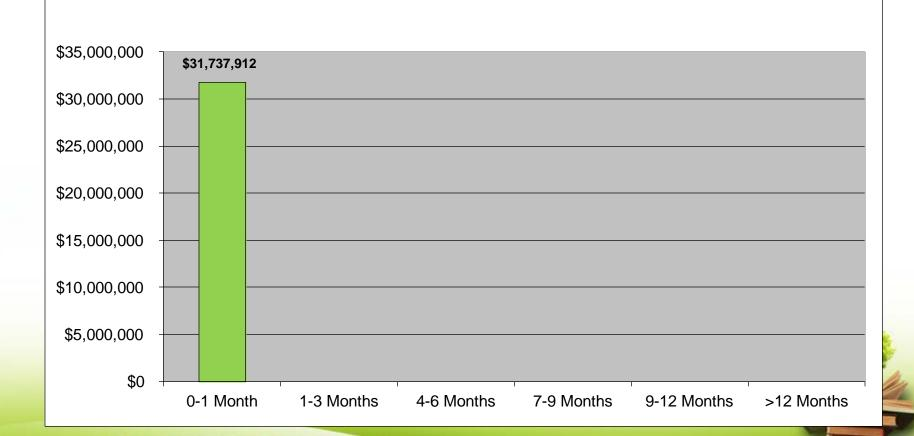
^{*} Note: This column is the comparison of the portfolio from one year ago to this year. The change represents the net additions, deletions, or withdrawals for the period.



MONTHLY INVESTMENT REPORT (unaudited)

HARRIS COUNTY DEPARTMENT OF EDUCATION

General Fund Portfolio by Maturity Dates \$31,737,912 As of April 30, 2014



MONTHLY INVESTMENT REPORT (unaudited) Investment Portfolio at April 30, 2014

HCDE: Book Value	\$31,737,912
■ Market Value	\$31,737,912
• Unrealized Gain/(Loss) *	(\$0)
Fiscal Year-to-Date Earnings, HCDE Funds:	\$5,478
HCDE PFC: Book Value	\$1,021,734
■ Market Value	\$1,021,734
Unrealized Gain/(Loss) *	(\$0)
 Fiscal Year-to-Date Earnings, HCDE PFC Funds: 	\$10

* The loss will not be realized if HCDE holds investments until maturity.

MONTHLY INVESTMENT REPORT (unaudited) Summary Report at April 30, 2014

Beginning Book Value	\$33,795,616
Beginning Market Value	\$33,795,616
Beginning Weighted Average to	
Maturity	1 Day
Ending Dook Value	404.707.040
Ending Book Value	\$31,737,912
Ending Market Value	\$31,737,912
Earnings for Period	\$893
Change in Book Value	(\$2,057,704)
Change in Market Value	(\$2,057,704)
Ending Weighted Average to Maturity	1 Day
Period Average Yield	0.033%
Period Average Benchmark **	0.020%

MONTHLY INVESTMENT REPORT (unaudited) Investment Interest Rates and Yields Earned FY2012-13 Compared to FY2013-14

	BANK %		INV PO	OLS %	U S AGEI	NCIES %	COMM P	APER %
	FY13	FY14	FY13	FY14	FY13	FY14	FY13	FY14
SEP	.01	.10	.0917	.0406	-	-	-	-
OCT	.01	ı	.1018	.0407	-	-	-	-
NOV	-	ı	.0918	.0406	-	-	-	-
DEC	-	ı	.1016	.0304	-	-	-	-
JAN	-	ı	.0810	.0304	-	-	-	-
FEB	-	ı	.0810	.02803	-	-	-	-
MAR	-	-	.1012	.0304	-	-	-	-
APR	-	-	.1011	.0204	-	-	-	-
MAY	-	-	.0610	-	-	-	-	-
JUN	-	-	.0610	-	-	-	-	And the same
JUL	-	-	.0510	-	<u>-</u>	-	-	The same of
AUG	-		.0410					

Q & A

I certify that the foregoing information is true and accurate to the best of my knowledge.

/s/ Jesus Amezcua, Assistant Superintendent

/s/ Rosa Maria Torres, Chief Accounting Officer

/s/ Teresa Coronado, Budget Analyst

/s/ John Weber, Accounting, Reporting and Compliance Officer



